
# Control Units KITV40/16 Industrial Control Unit 16bit, 16MHz



2.1

- V40 processor, 16MHz
- 128 to 512 kB RAM, battery stand-by
- 128 to 512 kB EPROM/FLASH memory
- 1 serial asynchronous channel
- real-time clock
- watch-dog
- IO bus, P bus, COM bus, System bus
- 12 to 24V AC/DC power supply



### **Basic Characteristics**

The KITV40 is a small single-board computer suitable for use as a universal control unit of industrial control systems. It is based on a 16-bit V40 processor, which is program-compatible with the Intel 86 processor (in real mode, it is compatible with the Intel 286 processor). There are several different interfaces to connect expansion cards and modules. These are: processor system bus (can be converted to an ISA bus), IO bus (bus for the connection of peripheral boards from the *SofCon* kit), P bus (3-byte parallel input/output), and a serial communication line. These interfaces can connect to various digital, analog, and communication cards and modules from the KIT set, which expand the basic hardware and allow the connection of many different devices. The serial communication line creates an incomplete RS232 bus; it only contains TxD and RxD, or consists of a Com bus. The Com bus is a full serial interface at 5V level, which can be converted to various serial interfaces (RS485, full RS232, insulated, uninsulated...) using extension modules.

The board also includes an accurate real-time clock, RAM memory, ROM (FLASH, EPROM) memory, a battery for memory and clock stand-by supply, and a Watchdog circuit.

The delivered software supports all the peripheral boards from the *SofCon* kit and allows easy and quick creation and debugging of application programs. Programs are written and debugged either in the integrated Borland Pascal 7 environment, or in the KitBuilder. Both environments generate programs in processor real mode. User programs can be downloaded to the KitV40 processor board, to the Flash memory, over serial communication.

The entire integrated compiler environment is used for programming in Pascal. It allows debugging the entire application, including accesses to hardware. The delivered expansion libraries include drivers for all complex peripheral boards, a package for terminal control, a package of communication programs, a real-time operating system, RETOS, to run parallel tasks, libraries for work with the Int08 system timer, a library for work with flash memories, control libraries, and other useful programs. The libraries are delivered as .tpu and section interface as default. Certain selected libraries are also delivered in their source format.

The KIT-BUILDER is a programming and development graphic environment consisting of a compiler and interpreter for the KitBasic language, which has a syntax similar to Pascal. It allows the simple and quick creation of control applications with less requirements for the programmer than the Pascal environment. The KIT-BUILDER also supports peripheral boards from the *SofCon* kit and various serial communication protocols.

Software manuals describing each library separately and a manual for the KIT Builder, ReTOS Debugger, MCP BIOS, ReTOS, and others are available for the KIT set. Each peripheral board has its own hardware manual. All manuals and technical papers are available on the SofCon CD.

#### **Ordering Information**

The order must specify the memory size of RAM and EPROM or FLASH.

#### **Technical Data**

**Operation** Continuous

**Power supply** 12 to 35 VDC including ripple, 15 to 26 VAC, 50 to 60 Hz

**Consumption** Max. 50 mA/24V DC

**Environment** Industrial without air-conditioning, without aggressive gases or fumes

EMC Class A device according to CSN EN 55 022 for an industrial

environment, emissions according to CSN EN 50 081-2.

**Ambient operating temperature** 0 to 50°C, relative air humidity 40 to 95% at 25°C

 Processor
 V40 from NEC, 16 MHz (i8086 + 8259 + 8254 + 8251 + 8237)

 RAM memory
 128 to 512 kB with lithium battery stand-by supply, a part of the

memory can be protected against accidental writing

**ROM/FLASH memory** 128 to 512 kB

**Day clock** RTC 64613 circuit with battery stand-by

WatchDog MAX 690A safety circuit

**Indication of processor operation** LED

**Serial channel** Serial asynchronous channel i8251 with max. transfer rate 19200 Bd,

Communication interface is incomplete (TxD, RxD) RS232 (X5

connector) or COM bus (X4 connector with TTL levels)

SYSTEM bus Interface designed for connection of the most complex peripheries—

Module Expander, e.g. PC ISA bus converter

IO bus Interface designed for connection of *SofCon* expansion IO cards P bus Interface for connection of P modules and slow peripheries

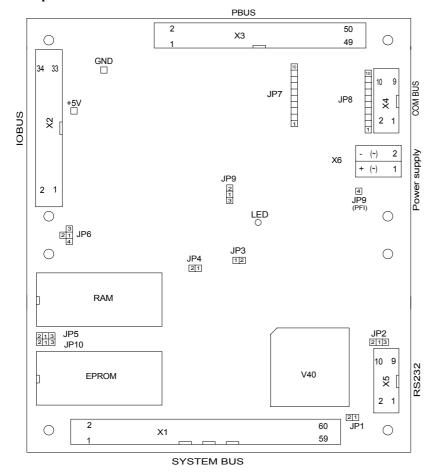
COM bus Interface for connection of COM modules, serial communication modem

signals can use some signals of the P bus interface (specified with

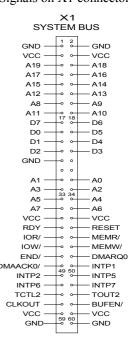
jumpers JP8)

**Dimensions** 122 x 138 x 25 mm

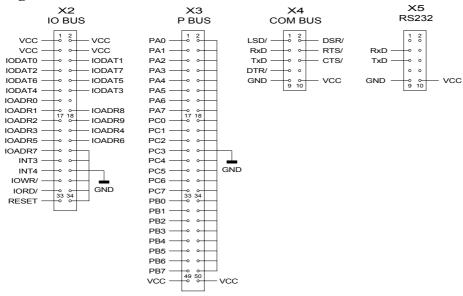
#### Jumper and connector location



Signals on X1 connector



## Signals on X2-X5 connectors



## Jumper adjustment (jumper orientation corresponds to the following overview)

